2-5000-15

Attic Stairways

BES



DISAPPEARING STAIRWAYS

-SINCE 1909-

Features:

- 1" x 6" one-piece stringers and treads
- Full length handrail
- 600 lb. capacity



Madel 2C Truce	ltem #	Floor to Floor (A)	Rough Opening	List
Model 26 Truss	26T-3	8'5" - 8'10"	22-1/2" x 54"	1245.00
 Designed to fit between 24" O.C. trusses 	26T-4	8'11" - 9'4"	22-1/2" x 54"	1272.00
 Finished frame to be installed in a rough opening 14" Ladder Width 	26T-5	9'5" - 9'10"	22-1/2" x 60"	1320.00
Delivered in 2 cartons	26T-6	9'11" - 10'4"	22-1/2" x 60"	1347.00
 Fits standard size folding stairway openings. 	26T-7	10'5" - 10'10"	22-1/2 x 74"	1419.00
	26T-9	11'5" - 11'10"	22-1/2" x 74"	1572.00

Model 30 Truss	Item #	Floor to Floor (A)	Panel Opening*	List
 Designed to fit between 24" O.C. trusses 	30-3	8'5" - 8'10"	22-1/2" x 5'6"	1101.00
Must be installed in a finished opening 17-1/16" Ladder Width	30-4	8'11" - 9'4"	22-1/2" x 5'6"	1122.00
	30-5	9'5" - 9'10"	22-1/2" x 6'0"	1179.00
 Delivered in 3 cartons 	30-7	10'5" - 10'10"	22-1/2" x 6'0"	1281.00

*This unit requires rough and finished openings to be the same size as the panel opening.

	Item #	Floor to Floor (A)	Panel Opening*	List
Model 70	70-3	8'5" - 8'10"	2'6" x 5'6"	1266.00
 Must be installed in a finished opening 	70-4	8'11" - 9'4"	2'6" x 5'6"	1287.00
• 18-7/8" Ladder Width	70-5	9'5' - 9'10"	2'6" x 6'0"	1371.00
 Delivered in 3 cartons 	70-7	10'5" - 10'10"	2'6" x 6'0"	1473.00

*Rough opening should be 2" wider and longer than the panel size shown.

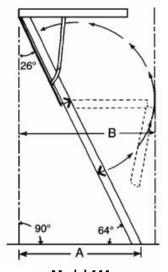
Shaded Items = Special Order

Note: All disappearing stairways must have sufficient room above to operate. Please refer to the Bessler brochure.



Attic Stairways

HUSKY Folding Stairways



Model 444

- Pre-drilled Installation Holes
- Full Width Heavy Duty Piano Hinge reaches across the entire width of stairway. That means far more strength and rigidity than any other stairway hinge now in use. Cuts out air leakage at head of stair and does not interfere with trim carpenter.
- Easy First Step Out of Attic for enhanced personal safety.
- Steel Ladder Rod Under Each Tread. 3/16" Ladder rod with large washers to keep HUSKY stairs rigid and prevent bending or separation under heavier loads.
- Selected Kiln Dried Southern Pine Lumber
- All wood parts selected for density and load bearing capability.
- Reinforced Door Panel
- Spacer and Runner Construction on Door to Prevent Warpage.
- Molded Stringers, Handrail, and Treads
- Eased edges practically eliminate splinters & enhance finished millwork appearance.
- Safety Locknut to Secure Spring Arm to Ladder Section.
- Adjustable Spring Tension.
- Nuts, Bolts, and Hardware Plated or Painted to Prevent Rust, no welded hardware.
- Completely Assembled, ready to install with instructions supplied.

For Residential Use Only.

Husky Model 444

• 1 x 4 Treads, 1 x 4 Stringer, 1 x 4 Frame, Rated 250 lbs.

r			0,	-		
Rough Opening	Ceiling Height	# of Treads	A Landing	B Projection	Item	List
opening	Theight	meads	Landing	riojection	item	LISC
22" x 48"	8'5″	10	56"	60"	22540	254.00
22" x 54"	8'9"	11	58″	66"	22840	254.00
22" x 54"	10′	13	65″	79"	22140	275.00
25.5" x 48"	8'5″	10	56″	60"	25540	254.00
25.5" x 54"	8'9"	11	58″	66"	25840	254.00
25.5" x 54"	10'	13	65″	79"	25140	276.00

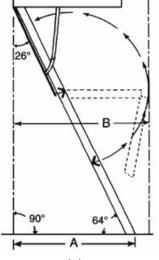
Optional Features:

- R-6 Insulation Panel
- Fire Resistant Door & Well Sides
- Weather Stripping
- Birch Panel Door 3/8" Thick
 - 11 to 13 treads depending on height. Most competition have 9 or 11



Attic Stairways





Model 655

- Pre-drilled Installation Holes
- Full Width Heavy Duty Piano Hinge reaches across the entire width of stairway. Cuts out air leakage at head of stair and does not interfere with trim carpenter.
- Easy First Step Out of Attic for enhanced personal safety.
- Steel Ladder Rod Under Each Tread. 3/16" Ladder rod with large washers to keep HUSKY stairs rigid and prevent bending or separation under heavier loads.
- Selected Kiln Dried Southern Pine Lumber
- All wood parts selected for density and load bearing capability.
- Reinforced Door Panel
- Spacer and Runner Construction on Door to Prevent Warpage.
- Molded Stringers, Handrail, and Treads
- Eased edges practically eliminate splinters & enhance finished millwork appearance.
- Safety Locknut to Secure Spring Arm to Ladder Section.
- Adjustable Spring Tension.
- Nuts, Bolts, and Hardware Plated or Painted to Prevent Rust, no welded hardware.
 - Completely Assembled, ready to install with instructions supplied. For Residential Use Only.

Husky Model 655 and 655R6

• 1 x 6 Treads, 1 x 5 Stringer, 1 x 5 Frame, Rated 300 lbs.

					Model 655		Model 655 w/R-6 Ins.	
Rough Opening	Ceiling Height	# of Treads	A Landing	B Projection	ltem	List	ltem	List
22" x 48"	8'5″	10	56″	60"	Special	344.00	Special	389.00
22" x 54"	8'9"	11	58"	66"	22863	344.00	22866♦	398.00
22" x 54"	10′	13	65″	79″	22163	379.00	22166♦	434.00
22" x 60"	10'8"	13	70″	80″	22662 米	519.00	Special	498.00
25.5″ x 48″	8'5″	10	56″	60"	Special	369.00	Special	414.00
25.5″ x 54″	8'9"	11	58"	66"	25863	369.00	Special	414.00
25.5″ x 54″	10'	13	65″	79″	25163	399.00	Special	444.00
30" x 54"	8'9"	11	59"	66"	30863	399.00	Special	444.00
30" x 54"	10′	13	66"	79″	30163	413.00	Special	458.00
30" x 60"	8'9"	11	59"	66"	Special	450.00	Special	495.00
30" x 60"	10′	13	66"	79″	Special	469.00	Special	515.00
30" x 60"	10'8"	13	70"	80″	36662 米	578.00	Special	557.00

Shaded Items = Special Order

◆ Also has weather stripping *Stocked in 20 minute Fire Rated only

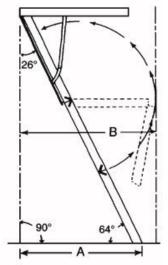
Optional Features:

- R-6 Insulation Panel
- Fire Resistant Door & Well Sides
- Weather Stripping
- Birch Panel Door 3/8" Thick
- 11 to 13 treads depending on height. Most competition have 9 or 11



Husky Aluminum Stairways

HUSKY Folding Stairways



Models 800 & 1200

- Strong, Lightweight Aluminum Folding Stairway
- Pre-drilled Installation Holes
- Full Width Heavy Duty Piano Hinge reaches across the entire width of stairway. That means far more strength and rigidity than any other stairway hinge now in use. Cuts out air leakage at head of stair and does not interfere with trim carpenter.
- Easy First Step Out of Attic for enhanced personal safety.
- All wood parts selected for density and load bearing capability.
- Reinforced Door Panel
- Spacer and Runner Construction on Door to Prevent Warpage.
- Molded Stringers, Handrail, and Treads
- Adjustable Feet with Rubber Tread.
- Safety Locknut to Secure Spring Arm to Ladder Section.
- Adjustable Spring Tension.
- Nuts, Bolts, and Hardware Plated or Painted to Prevent Rust, no welded hardware.
- Completely Assembled, ready to install with instructions supplied.

For Residential Use Only.

Model 800 - Aluminum Treads, Frame, and Handrail, Rated 350 lbs.								
Rough Opening	Ceiling Height	# of Treads	A Landing	B Projection	ltem	List		
22" x 54"	8'9"	9	58″	66"	Special	438.00		
22" x 54"	10′	11	65″	79″	80221	462.00		
25.5" x 54"	8'9"	9	58″	66"	Special	439.00		
25.5″ x 54″	10'	11	65″	79″	Special	468.00		
30" x 54"	8'9"	9	59″	66"	Special	471.00		
30" x 54"	10′	11	66"	79″	80301	499.00		

Husky Models 800 and 1200

Model 1200 - Aluminum Treads, Frame, and Handrail – R-6 Insulation Standard, Rated 350 lbs.								
Rough Opening	Ceiling Height	# of Treads	A Landing	B Projection	Item	List		
22" x 66"	12'	13	81"	89"	12002266	840.00		
25.5" x 66"	12'	13	81″	89"	Special	873.00		
30" x 66"	12'	13	81"	89"	Special	960.00		

Shaded Items = Special Order

Optional Features:

- R-6 Insulation Panel (standard on Model 1200)
- Fire Resistant Door & Well Sides
- Weather Stripping
- Birch Panel Door 3/8" Thick (Model 800 only)
- 11 to 13 treads depending on height. Most competition have 9 or 11

